

# Daily Derivatives & Market Report

#### **CONTENTS**

Page No.	Particulars
2	Market Summary
3	Nifty Futures – Derivatives Snap
4	Bank Nifty Futures – Derivatives Snap
5	Activity in Nifty Options
6	What do Nifty Technical suggest
7	Derivative Analysis
8	Disclaimer

# Index Trend Analysis

Pivot(Daily)	Close	S2	<b>S</b> 1	Pivot	R1	R2	Daily	Weekly	Monthly
Nifty	10817	10724	10770	10829	10876	10934	Sell	Buy	Buy
Sensex	35260	34970	35115	35311	35456	35652	Sell	Buy	Buy
Nifty Futures	10811	10720	10765	10819	10865	10919	Sell	Buy	Buy
Bank Nifty	26537	26152	26345	26616	26809	27080	Sell	Buy	Buy
CNX IT	12571	12363	12467	12536	12640	12709	Buy	Buy	Buy



#### Market Summary

Domestic Indices	Close	Points	% Chg
SENSEX	35260.3	178.5	0.51
NIFTY	10817.0	28.45	0.26
MIDCAP	17629.5	-302.9	-1.69
SMLCAP	19285.8	-401.7	-2.04
BSEFMC	10817.5	79.15	0.74
AUTO	25974.1	-57.22	-0.22
POWER	2351.9	-43.13	-1.80
REALTY	2589.9	-109.7	4.07
BSE IT	12199.5	16.23	0.13
BANKEX	30017.3	205.8	0.69
OILGAS	15746.7	-220.7	-1.38
METAL	15127.0	-447.3	-2.87

Currency Futures	Close	Pre. Pts	% Chg
29-Jan-18 EUR-INR	78.22	78.24	-0.03
29-Jan-18 USD-INR	63.90	63.98	-0.10
29-Jan-18 GBP-INR	88.67	88.25	0.46
29-Jan-18 JPY-INR	57.44	57.80	-0.62

Advance/ Decline	Adv	Dec	Un Ch.
NSE	330	1500	59
BSE	663	2301	122

FII/DII Capital Mkt*	Buy	Sell	Net
FII	9015	7120	1895
DII	4396	5053	(657)

\*NOTE: - FII AND DII data figure is provisional

#### Market Commentary

Extending their previous session's jubilation, Indian equity benchmarks traded with traction through the session and settled at all time closing high levels. Profit booking in last leg of trade took markets off day's high, but key gauges managed to end the session above their crucial 35,200 (Sensex) and 10,800 (Nifty) levels. Domestic bourses started the session with a huge gap on the up side, as traders took some encouragement with report that direct tax collections during the first nine-and-a-half months of the current fiscal have risen by 18.7 per cent to Rs 6.89 lakh crore. CBDT said that the collections till January 15, 2018 represent over 70 per cent of the Rs 9.8 lakh crore revenue target from direct taxes. Sentiments also got some support with Commerce and Industries Minister Suresh Prabhu expressing optimism that Indian economy is likely to grow to \$5 trillion over the next eight to nine years, backed by government's focus on bridging digital divide which is also helping people scale up their income.

Positive opening in European counters too aided sentiments, following dovish comments by European Central Bank policymaker Ewald Nowotny who said that he did not rule out that monetary policy would still continue to be very accommodating for a long time. Asian stocks exhibited mixed trend, as traders remained on sidelines ahead of Chinese GDP data for direction.

#### Market Turnover & FII Derivative Data

Market TO	Current	Previous	Net%
BSE CASH	6015	6289	(4)
NSE CASH	42554	38740	10
NSE FO	1658044	910681	82

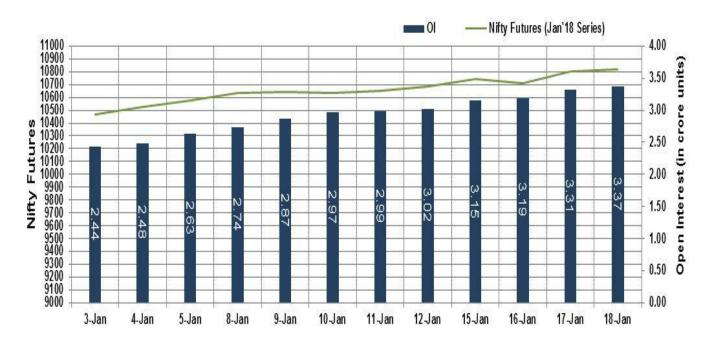
FII Derivatives	Buy	Sell	Net
Ind. Futures	3080	2400	679
Ind. Options	131765	131997	(232)
Stk. Futures	15441	13599	1842
Stk. Options	13353	13419	(67)

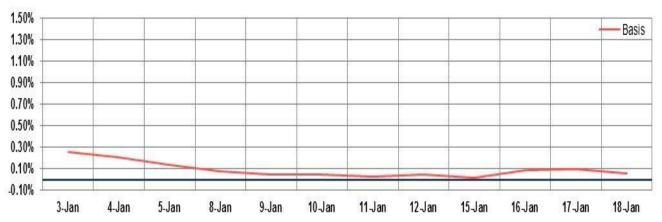
Thursday, January 18, 2018



3

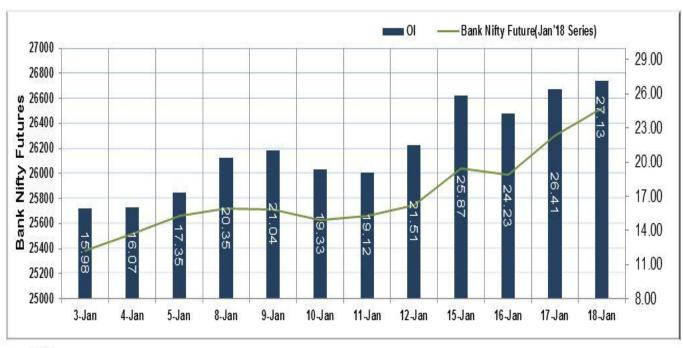
### Nifty Futures

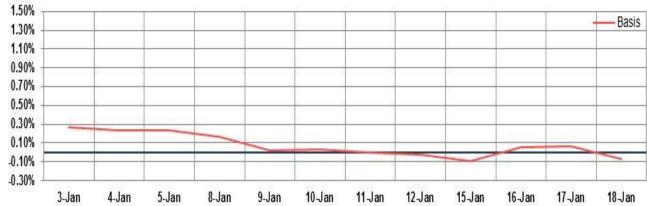






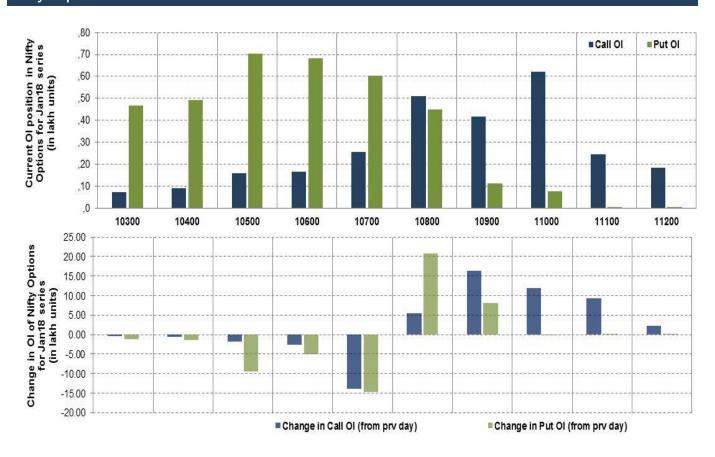
## Bank Nifty Futures







### Nifty Options



Note – Change in OI of Nifty Options refers to change from previous trading day Source-NSE, SIHL Derivatives Research (Institutional Equities)

- → Among Nifty calls 11,000 SP from the Jan month expiry was the most active call with an addition of 1.19 million in open interest.
- → Among Nifty puts, 10,500 SP from the Jan month expiry was the most active put with a reduction of 0.93 million open interests.
- $\rightarrow$  The maximum OI outstanding for Calls was at 11,000 SP (6.23mn) and that for Puts was at 10,500 SP (7.04).



### Nifty Technical & Indices Levels



Nifty Cash prices have settled at 10817.0 up by 0.26% from its previous close. On the upper side it has resistance of 10850 and 10900 levels, while lower side it has support of 10750 and 10700 levels. Intraday traders should be cautious and take position accordingly.

Thursday, January 18, 2018 6



Fresh Longs <b>↑</b> Open Interest <b>↑</b> Pr					
Script	Prev. OI	Cur. OI	% Chg. OI	LTP	Price % Chg
MINDTREE	2,152,800	2,745,600	27.54	684.15	9.74
HDFC	16,302,000	17,600,000	7.96	1894.30	2.02
IBULHSGFIN	13,755,200	14,779,200	7.44	1247.70	2.82
AJANTPHARM	917,500	981,500	6.98	1537.95	0.29
Short-Covering <b>↓</b> Open Interest	Price				
Script	Prev. OI	Cur. OI	% Chg. Ol	LTP	Price % Chg
INDUSINDBK	7,009,500	6,430,200	-8.26	1672.80	0.96
FORTIS	46,686,500	42,682,500	-8.58	144.25	0.24
UPL	12,433,200	10,764,000	-13.43	799.55	2.23
TORNTPOWER	5,448,000	4,575,000	-16.02	292.45	0.38
Fresh Shorts ↑ Open Interest ↓ P	rice				
Script	Prev. OI	Cur. OI	% Chg. OI	LTP	Price % Chg
INFRATEL	8,836,600	9,778,400	10.66	344.80	-5.87
VOLTAS	2,966,000	3,234,000	9.04	602.40	-4.63
DCBBANK	7,470,000	7,830,000	4.82	184.55	-4.67
BERGEPAINT	2,655,400	2,769,800	4.31	254.05	-1.95
Long Unwinding   ◆ Open Interest					
Script	Prev. OI	Cur. OI	% Chg. OI	LTP	Price % Chg
JUSTDIAL	4,723,600	4,109,000	-13.01	556.65	-12.61
ADANIENT	24,592,000	21,248,000	-13.60	195.30	-4.62
KTKBANK	29,225,800	24,806,400	-15.12	158.00	-2.98
RAMCOCEM	481,600	404,800	-15.95	789.80	-0.35



#### Disclaimer:

The Information provided by SMS or in newsletter or in any document has been prepared by Shah Investor's Home Ltd (SIHL). The Information provided by SMS or in newsletter does not constitute an offer or solicitation for the purchase or sale of any financial instrument or as an official confirmation of any transaction. The information contained herein is from publicly available data or other sources believed to be reliable, but we do not represent that it is accurate or complete and it should not be relied on as such. SIHL or any of its affiliates/ group companies shall not be in any way responsible for any loss or damage that may arise to any person from any inadvertent error in the information contained in this report or SMS. This Information provided by SMS, reports or in newsletter is provided for assistance only and is not intended to be and must not alone be taken as the basis for an investment decision. The user assumes the entire risk of any use made of this information. Each recipient of this Information provided by SMS, report or in newsletter should make such investigation as it deems necessary to arrive at an independent evaluation of an investment in the securities of companies referred to in this information provided by SMS, report or in newsletter (including the merits and risks involved), and should consult his own advisors to determine the merits and risks of such investment. The investment discussed or views expressed may not be suitable for all investors. This information is strictly confidential and is being furnished to you solely for your information.

The information should not be reproduced or redistributed or passed on directly or indirectly in any form to any other person or published, copied, in whole or in part, for any purpose. The information provided by report or SMS is not directed or intended for distribution to, or use by, any person or entity who is a citizen or resident of or located in any locality, state, country or other jurisdiction, where such distribution, publication, availability or use would be contrary to law, regulation or which would subject SIHL and affiliates/ group companies to any registration or licensing requirements within such jurisdiction. The distribution of this Information provided by SMS or in newsletter in certain jurisdictions may be restricted by law, and persons in whose possession this Information provided by SMS or in newsletter comes, should inform themselves about and observe, any such restrictions. The information given or Information provided by SMS, report or in newsletter is as of the date of the issue date of report or the date on which SMS provided and there can be no assurance that future results or events will be consistent with this information. This information is subject to change without any prior notice. SIHL reserves the right to make modifications and alterations to this statement as may be required from time to time. However, SIHL is under no obligation to update or keep the information current.

Nevertheless, SIHL is committed to providing independent and transparent recommendation to its client and would be happy to provide any information in response to specific client queries. Neither SIHL nor any of its affiliates, group companies, directors, employees, agents or representatives shall be liable for any damages whether direct, indirect, special or consequential including lost revenue or lost profits that may arise from or in connection with the use of the information. Past performance is not necessarily a guide to future performance. The disclosures of interest statements incorporated in the Information provided by SMS, report or in newsletter are provided solely to enhance the transparency and should not be treated as endorsement of the views expressed in the report. The analyst for this report certifies that all of the views expressed in this report accurately reflect his or her personal views about the subject company or companies and its or their securities, and no part of his or her compensation was, is or will be, directly or indirectly related to specific recommendations or views expressed in this report.

#### About Us:

Shah Investor's Home Ltd (SIHL) is an ISO 9001:2008 Certified financial Services Company established in 1994 at Ahmadabad, Gujarat. Customer satisfaction is guaranteed through our diversified product portfolio, professional management and customer first attitude. SIHL was the first broking house in Gujarat with membership in National Securities Depository Ltd (NSDL) and was the first broking name providing services in NSE F&O in Ahmedabad. Today, SIHL ranks among the top most players in Gujarat in retail stock broking area with 45 branches, 350 franchisee across India and providing service to more than 1,25,000 clients.